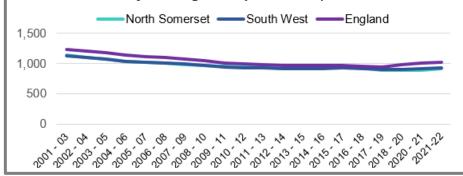





Mortality

The mortality rate in North Somerset has fallen over recent years from a rate of 1,133 per 100,000 in 2001/03 to 917 per 100,000 in 2022. The rate has also fallen regionally and nationally, however, slightly increased in 2022. Males have a higher mortality rate for all causes than females. There is significant geographical inequality for mortality aligned to the Indices of Multiple Deprivation deciles. Locally between 2020 and 2022, those in the most deprived decile have an all-cause mortality rate of 1,252 per 100,000 whilst those in the least deprived decile have a rate of 867 per 100,000.

Mortality rate from all causes, all ages (Persons, 3 year range, rate per 100,000)



Inequality in mortality rate from all causes, all ages (persons, 3 year range, rate per 100,000)

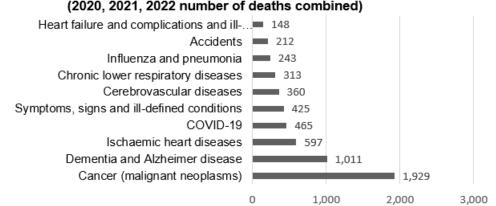


Across all ages and as of 2022. 39.8% of deaths occurred in hospital in North Somerset, similar to regional averages. 28.5% of deaths occurred in care homes, higher than regional and national averages. 25.7% of deaths occur at home in North Somerset, lower than regional and national averages.

Leading causes of death

The leading causes of death over the last three years are as follows:

Ten most common causes of death in North Somerset (2020, 2021, 2022 number of deaths combined)



Infant mortality

The infant mortality rate in North Somerset has a downward trend in recent years though there has been some fluctuation.

Infant mortality rate

